Surface Mount Fuses

Ceramic Fuse > 437 Series



ROHS 🔞 HF . 🔊 us 🛞

437 Series – 1206 Fast-Acting Fuse



Agency Approvals				
AGENCY	AGENCY FILE NUMBER	AMPERE RANGE		
c FL [®] us	E10480	0.250A ~ 8A		
<u>ج</u>	29862	0.250A ~ 8A		

Electrical Characteristics for Series

Electrical Specifications by Item

% of Ampere Rating	Ampere Rating	Opening Time at 25°C
100%	250mA - 8A	4 hours, Minimum
250%	750mA - 8A	5 seconds, Maximum
350%	250mA -500mA	5 seconds, Maximum
350%	750mA - 8A	1 second, Maximum

Description

This 100% Lead-free, RoHS compliant and Halogen-free fuse series has been designed specifically to provide over current protection to circuits that see high working ambient temperatures (up to 150°C).

The general design ensures excellent temperature stability and performance reliability.

In addition to this, the high l²t values typical of the Littelfuse Ceramic Fuse family ensure high inrush current withstand capability.

Features

 Suitable for both leaded and lead-free reflow / wave soldering

Scanners

Data Modems

• 100% Lead-free, Halogen-Free and RoHS compliant

Applications

- LCD Displays
- Servers
- Printers

Additional Information







Samples

Ampere Max.		Max.		Nominal Nominal	Nominal Voltage	Nominal Power	Agency Approvals		
Rating (A)		Resistance (Ohms)²		Melting I ² t (A ² Sec.) ³	Drop At Rated Current (V) ⁴	Dissipation At Rated Current (W)	c 🔁 us	<u>ج</u>	
250mA	.250	125	50 A @ 125 V AC/DC	2.290	0.003	0.78	0.195	X	х
375mA	.375	125	50 A @ 125 V AC/DC	1.330	0.010	0.60	0.225	X	х
500mA	.500	63		0.908	0.018	0.52	0.260	X	х
750mA	.750	63		0.665	0.064	0.45	0.338	X	х
1A	001.	63		0.420	0.100	0.41	0.410	X	х
1.25A	1.25	63	50 A @ 63 V AC/DC	0.318	0.1117	0.40	0.500	X	х
1.5A	01.5	63		0.209	0.1580	0.39	0.585	X	х
1.75A	1.75	63		0.071	0.2469	0.27	0.473	X	х
2A	002.	63		0.058	0.197	0.20	0.400	X	х
2.5A	02.5	32		0.043	0.457	0.15	0.375	X	х
ЗA	003.	32		0.033	0.506	0.14	0.420	X	х
3.5A	03.5	32		0.027	0.777	0.13	0.455	x	х
4A	004.	32	50 A @ 32 V AC/35 V DC	0.022	1.024	0.13	0.520	X	х
5A	005.	32		0.0159	2.30	0.13	0.650	X	х
7A	007.	32		0.0100	5.02	0.13	0.910	X	х
8A	008.	32		0.008	7.23	0.13	1.040	X	х

Notes:

1. AC Interrupting Rating tested at rated voltage with unity power factor. DC Interrupting Rating tested at rated voltage with time constant < 0.8 msec.

2. Nominal Resistance measured with < 10% rated current.

3. Contact Littelfuse if application transient surges are less than 1 ms.

4. Nominal Voltage Drop measured at rated current after temperature has stabilized.

© 2016 Littelfuse, Inc.

Specifications are subject to change without notice. Application testing is strongly recommended. Revised: 10/25/16

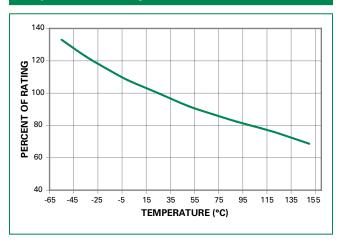
Devices designed to carry rated current for 4 hours minimum. It is recommended that devices be operated continuously at no more than 80% rated current. See "Temperature Re-rating Curve" for additional re-rating information.

Devices designed to be mounted with marking code facing up.

 Operating Temperature from -55°C to +150°C



Temperature Re-rating Curve



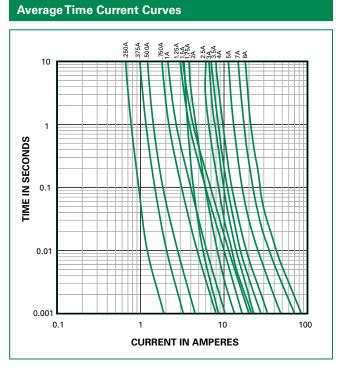
Note:

1. Re-rating depicted in this curve is in addition to the standard re-rating of 20% for continuous operation.

Example:

For continuous operation at 75 degrees celsius, the fuse should be rerated as follows:

 $I = (0.80)(0.85)I_{RAT} = (0.68)I_{RAT}$

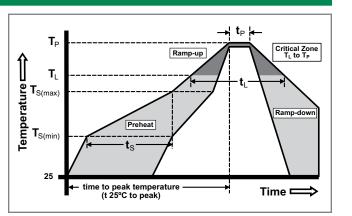


Soldering Parameters

Reflow Condition		Pb – free assembly	
	-Temperature Min (T _{s(min)})	150°C	
Pre Heat	-Temperature Max (T _{s(max)})	200°C	
	-Time (Min to Max) (t _s)	60 – 180 seconds	
Average R (T _L) to pea	amp-up Rate (LiquidusTemp k)	3°C/second max.	
T _{S(max)} to T _L - Ramp-up Rate		5°C/second max.	
Reflow	-Temperature (T _L) (Liquidus)	217°C	
Reflow	-Temperature (t _L)	60 – 150 seconds	
PeakTemp	erature (T _P)	260 ^{+0/-5} °C	
Time with Temperatu	in 5°C of actual peak ıre (t _p)	10 – 30 seconds	
Ramp-dov	vn Rate	6°C/second max.	
Time 25°C	to peakTemperature (T _P)	8 minutes max.	
Do not exc	ceed	260°C	

Wave Soldering

260°C, 10 seconds max.



Surface Mount Fuses

Ceramic Fuse > 437 Series

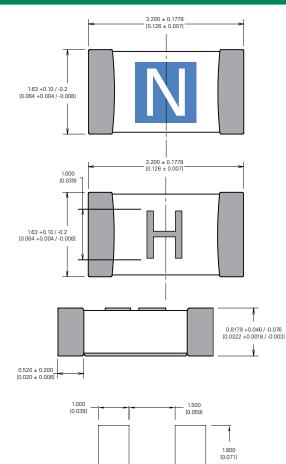


Product Characteristics

Materials	ody: Advanced Ceramic erminations: Ag / Ni / Sn (100% Lead-free) lement Cover Coating: Ceramic/Lead-free ilass		
Moisture Sensitivity Level 1 IPC/JEDEC J-STD-020, Level 1			
Solderability	IPC/EIC/JEDEC J-STD-002, Condition B		
Humidity Test	MIL-STD-202, Method 103, Condition D		
Resistance to Solder Heat MIL-STD-202, Method 210, Condition B			
Moisture Resistance	MIL-STD-202, Method 106		

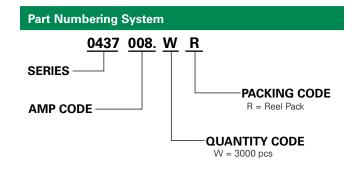
Thermal Shock	MIL-STD-202, Method 107, Condition B		
Mechanical Shock	MIL-STD-202, Method 213, Condition A		
Vibration	MIL-STD-202, Method 201		
Vibration, High Frequency	MIL-STD-202, Method 204, Condition D		
Dissolution of Metallization	IPC/EIC/JEDEC J-STD-002, Condition D		
Terminal Strength	IEC 60127-4		

Dimensions



- 3.500 [0.138]

Amp Code Marking Code .250 D .375 E .500 F .500 G .750 G 001. H 1.25 J 01.5 K 1.75 L 002. N 003.5 P 004. S 005. T 007. W 008. X	Part Marking System				
.375 E .500 F .750 G 001. H 1.25 J 01.5 K 1.75 L 002. N 02.5 O 003. P 03.5 R 004. S 007. W	Amp Code Marking Code				
.500 F .750 G 001. H 1.25 J 01.5 K 1.75 L 002. N 02.5 O 003. P 03.5 R 005. T 007. W	.250	D			
.750 G 001. H 1.25 J 01.5 K 1.75 L 002. N 02.5 O 003. P 03.5 R 004. S 005. T 007. W	.375	E			
O01. H 1.25 J 01.5 K 1.75 L 002. N 02.5 O 003. P 004. S 005. T 007. W	.500	F			
1.25 J 01.5 K 1.75 L 002. N 02.5 O 003. P 03.5 R 004. S 005. T 007. W	.750	G			
01.5 K 1.75 L 002. N 02.5 O 003. P 03.5 R 004. S 005. T 007. W	001.	н			
1.75 L 002. N 02.5 O 003. P 03.5 R 004. S 005. T 007. W	1.25	J			
002. N 02.5 O 003. P 03.5 R 004. S 005. T 007. W	01.5	К			
02.5 O 003. P 03.5 R 004. S 005. T 007. W	1.75	L			
003. P 03.5 R 004. S 005. T 007. W	002.	Ν			
03.5 R 004. S 005. T 007. W	02.5	0			
004. S 005. T 007. W	003.	Р			
005. T 007. W	03.5	R			
007. W	004.	S			
	005.	T			
008. X	007.	W			
	008.	X			



Packaging

Packaging Option	Packaging Specification	Quantity	Quantity & Packaging Code
8mm Tape and Reel	EIA-481, IEC 60286-3	3000	WR

© 2016 Littelfuse, Inc. Specifications are subject to change without notice. Revised: 10/25/16