

DATASHEET

Sidelooker Phototransistor PT908-7C-F



Features

- Fast response time
- High sensitivity
- Small junction capacitance
- Pb Free
- This product itself will remain within RoHS compliant version
- Compliance with EU REACH
- Compliance Halogen Free(Br < 900ppm, Cl < 900ppm, Br+Cl < 1500ppm)

Descriptions

- PT908-7C-F is a phototransistor in miniature package which is molded in a plastic with spherical top view lens
- The device is spectrally matched to infrared emitting diode

Applications

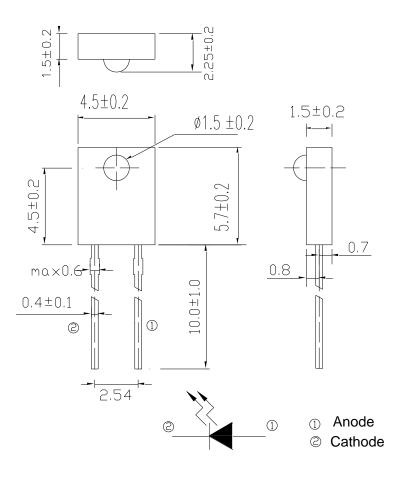
- Optoelectronic switch
- VCR, Video Camera
- Floppy disk drive
- Infrared applied system

Device Selection Guide

Part Category	Chip Material	Lens Color
PT	Silicon	Water Clear



Package Dimension



Notes: 1. All dimensions are in millimeters

2. Tolerances unless dimensions ±0.3mm

Absolute Maximum Ratings (Ta=25°C)

Parameter	Symbol	Rating	Units
Collector-Emitter Voltage	V _{CEO}	30	V
Emitter-Collector Voltage	V _{ECO}	5	V
Collector Current	Ι _C	20	mA
Operating Temperature	T _{opr}	-25 ~ +85	°C
Storage Temperature	T _{stg}	-40 ~ +85	°C
Soldering Temperature *1	T _{sol}	260	°C
Power Dissipation at (or below) 25 °C Free Air Temperature	P _d	75	mW

Notes: *1. Soldering time \leq 5 seconds.

Electro-Optical Characteristics (Ta=25°C)

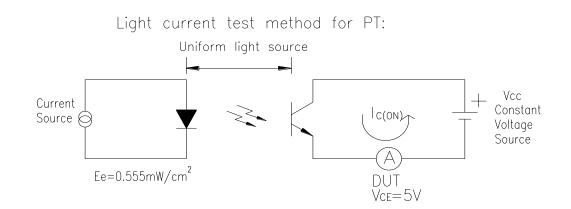
Parameter	Symbol	Condition	Min.	Тур.	Max.	Units
Rang of Spectral Bandwidth	$\lambda_{0.5}$		450		1100	nm
Wavelength of Peak Sensitivity	λр			940		nm
Collector-Emitter Breakdown Voltage	BV _{CEO}	I _C =100μA Ee=0mW/cm ²	30			V
Emitter-Collector Breakdown Voltage	BV _{ECO}	I _E =100μA Ee=0mW/cm ²	5			V
Collector Dark Current	I _{CEO}	V _{CE} =20V Ee=0mW/cm ²			100	nA
Collector-Emitter Saturation Voltage	V _{CE(sat)}	I _C =2mA Ee=1mW/cm ²			0.4	V
On State Collector Current	I _{C(on)}	V _{CE} =5V Ee=0.555mW/cm ²	0.8		5.0	mA

Rank

Condition: VCE=5V, Ee=0.555mW/cm²

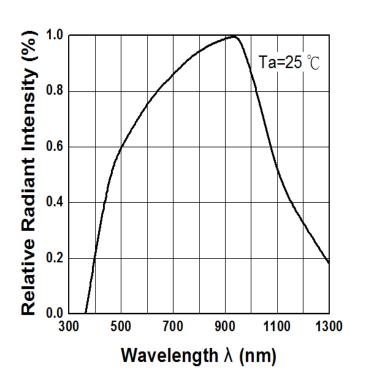
Symbol	condition	Ranks	Min	Max	Unit
I _{C(ON)}	V _{CE} =5V Ee=0.555mW/cm ²	BIN1	0.80	1.53	
		BIN2	1.11	1.98	
		BIN3	1.43	2.68	mA
		BIN4	1.59	3.06	
		BIN5	2.00	5.00	


Test Method For $I_{C(ON)}$: Condition: V_{CE} = 5V, Ee=0.555mW/cm²



Typical Electro-Optical Characteristics Curves

Fig.1 Spectral Sensitivity





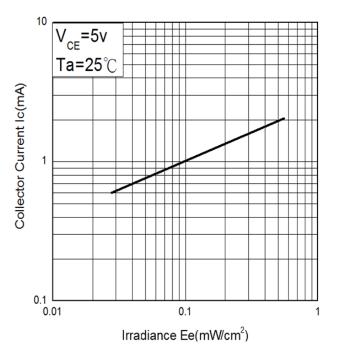
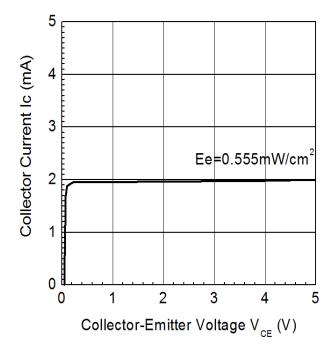


Fig.3 Collector Current vs. Collector-Emitter Voltage



www.everlight.com

Packing Quantity Specification

1000 pcs/bag, 10 bags/box 10 boxes/carton

Label Form Specification

ROHS POEVERLIGHT	5
CPN : XXXXXXXXXXXXXXXXXXXXXXXXXXXXXXXXXXX	*****
P/N: XXXXXXXXXX 	*****
LOT NO:Y150716XXX-XXXXXXXXXXX-XX QTY: 0123456789 HUE: XXXXXXXXXX	XXXXXXXX
CAT: XXXXXXXXX REF: XXXXXXXXX	
REFERENCE: BTPYYMMDDXXXXX	

- CPN: Customer Part Number
- P/N: Part Number
- QTY: Packing Quantity
- CAT: Ranks
- REF: Reference
- LOT No: Lot Number

Application Restrictions

- 1. Above specification may be changed without notice. EVERLIGHT will reserve authority on material change for above specification.
- 2. The graphs shown in this datasheet are representing typical data only and do not show guaranteed values.
- 3. When using this product, please observe the absolute maximum ratings and the instructions for use outlined in these specification sheets. EVERLIGHT assumes no responsibility for any damage resulting from use of the product which does not comply with the absolute maximum ratings and the instructions included in these specification sheets.
- 4. These specification sheets include materials protected under copyright of EVERLIGHT. Reproduction in any form is prohibited without the specific consent of EVERLIGHT.
- 5. This product is not intended to be used for military, aircraft, automotive, medical, life sustaining or life saving applications or any other application which can result in human injury or death. Please contact authorized Everlight sales agent for special application request.