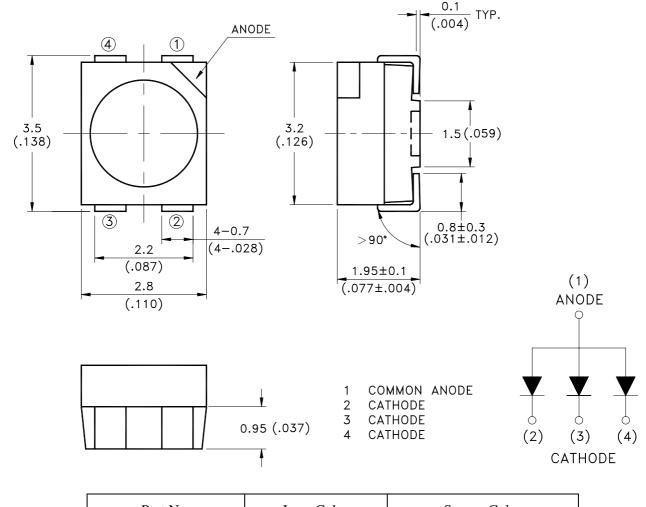
Property of Lite-On Only

Features

- * Package in 8mm tape on 7" diameter reels.
- * Compatible with automatic placement equipment.
- * Compatible with infrared and vapor phase reflow solder process.
- * EIA STD package.
- * I.C. compatible.
- * Lead Free Package(According to RoHS)

Package Dimensions



Part No.	Lens Color	Source Color
LTW-673DT	Yellow	InGaN White

Notes:

1. All dimensions are in millimeters (inches).

2. Tolerance is ± 0.2 mm (.008") unless otherwise noted.

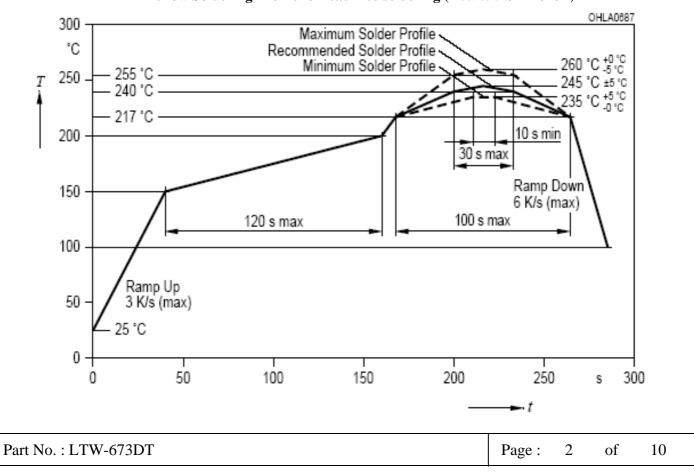
Part No. : LTW-673DT	Page :	1	of	10	
----------------------	--------	---	----	----	--

Property of Lite-On Only

Absolute Maximum Ratings at Ta=25°C

Parameter	LTW-673DT	Unit	
Power Dissipation	351	mW	
Peak Pulse Current (per die) (Tw \leq 300ms, Duty ratio \leq 1/10)	100	mA	
DC Forward Current	90	mA	
Reverse Voltage	5	V	
Operating Temperature Range	-30°C to + 85°C		
Storage Temperature Range	-40° C to $+100^{\circ}$ C		
Wave Soldering Condition	260°C For 5 Seconds		

Suggest IR Reflow Condition :



IR-Reflow Soldering Profile for lead free soldering (Acc. to J-STD-020B)

Property of Lite-On Only

Electrical Optical Cha	aracteristic	s At Ta=25	S℃				
Parameter	Symbol	Part No. LTW-	Min.	Тур.	Max.	Unit	Test Condition
Luminous Intensity	Iv			3700	4500	mcd	$I_{\rm F} = 60 {\rm mA}$ 20 {mA / die
Lummous mensity	IV	673DT		5200		meu	$I_{\rm F} = 90 {\rm mA}$ 30 {mA / die
Luminous Flux	A	673DT		11000		mlm	$I_{\rm F} = 60 {\rm mA}$ 20mA / die
Lummous Flux	$\Phi_{\rm V}$	073D1		14500		mlm	$I_{\rm F} = 90 {\rm mA}$ 30 {\rm mA} / die
Viewing Angle	2 0 1/2	673DT		120		deg	Fig.6
Chromaticity Coordinates	x	673DT		0.32			$I_{\rm F} = 60 {\rm mA}$ Note 3, 5, 6
Chromatery Coordinates	у	07501		0.31			Fig.1
Forward Voltage (per die)	V _F	673DT	3.0	3.4	3.9	V	$I_{\rm F} = 20 {\rm mA}$
Reverse Current (per die)	I _R	673DT			100	μΑ	$V_R = 5V$

Note :

- 1. Luminous intensity is measured with a light sensor and filter combination that approximates the CIE eye-response curve.
- 2. Iv classification code is marked on each packing bag.
- 3. The chromaticity coordinates (x, y) is derived from the 1931 CIE chromaticity diagram.
- 4. Caution in ESD:

Static Electricity and surge damages the LED. It is recommended using a wrist band or anti-electrostatic glove when handling the LED. All devices, equipment and machinery must be properly grounded.

5. The chromaticity coordinates (x, y) guarantee should be added ± 0.02 tolerance.

Part No. : LTW-673DT	Page :	3	of	10	
----------------------	--------	---	----	----	--

Property of Lite-On Only

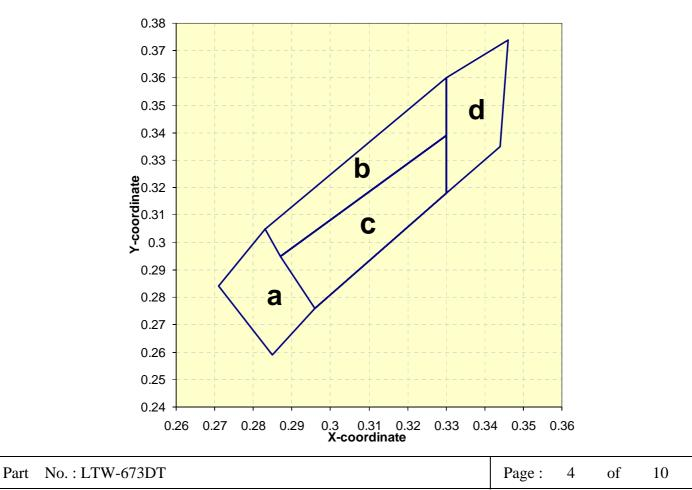
Bin Code List

IV Spec. Table							
IV Bin	Luminous Intensity (mcd)	Luminous Flux (mlm)					
Min.		Max.	Тур.				
Y1	2800	3550	8000				
Y2	3550	4500	11000				

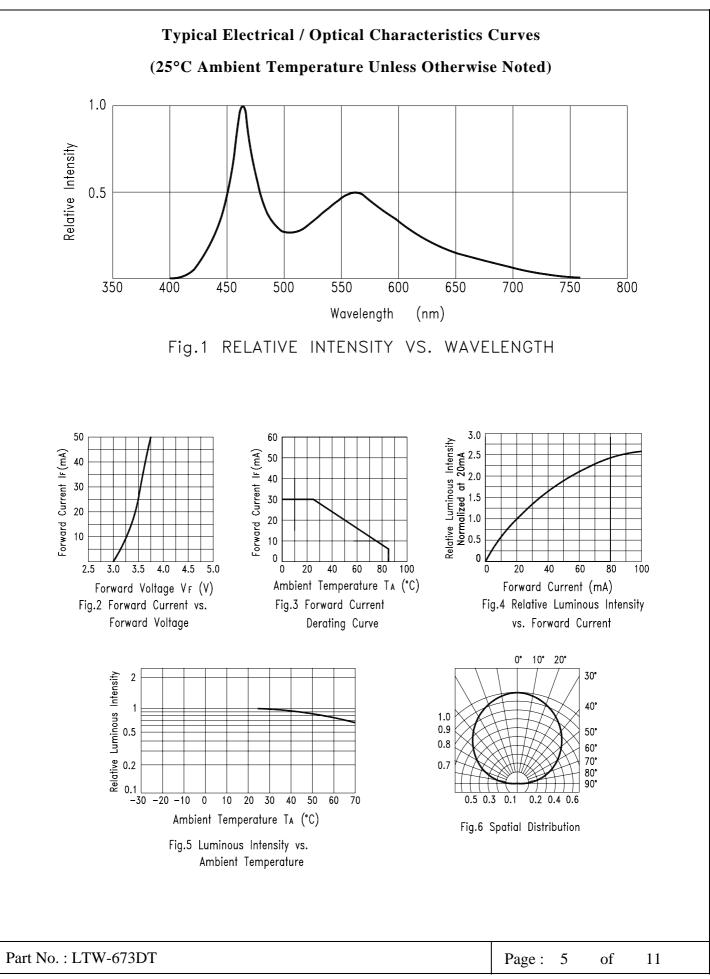
Tolerance on each Luminous Intensity bin is +/- 15%.

Hue Spec. Table						
Hue Bin		Color bin lim	hits at $I_{\rm F} = 60 {\rm mA}$	A, 20mA / die		
		CIE 1931	Chromaticity co	oordinates		
0	Х	0.271	0.285	0.296	0.283	
a	у	0.284	0.259	0.276	0.305	
b	х	0.283	0.287	0.330	0.330	
U	у	0.305	0.295	0.339	0.360	
0	Х	0.287	0.296	0.330	0.330	
с	у	0.295	0.276	0.318	0.339	
d	Х	0.330	0.330	0.344	0.346	
u	у	0.360	0.318	0.335	0.374	

Tolerance on each Hue (x, y) bin is +/- 0.02



Property of Lite-On Only



Property of Lite-On Only

User Guide

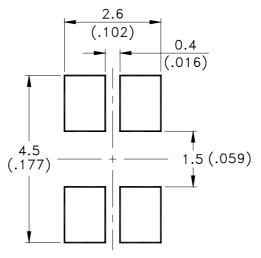
Cleaning

Do not use unspecified chemical liquid to clean LED they could harm the package. If cleaning is necessary, immerse the LED in ethyl alcohol or isopropyl alcohol at normal temperature for less than one minute.

Recommend Printed Circuit Board Attachment Pad

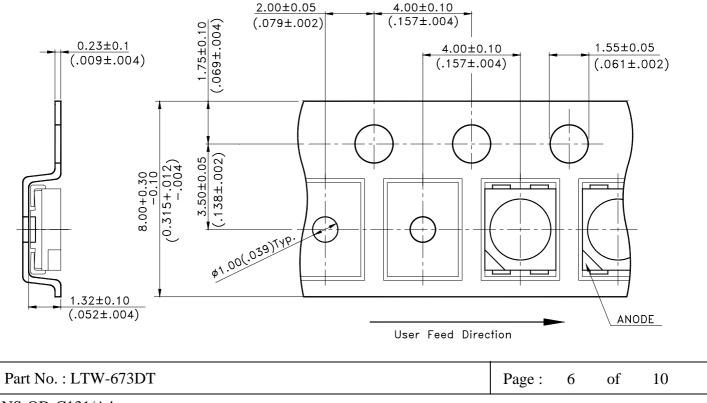
Infrared / vapor phase

Reflow Soldering



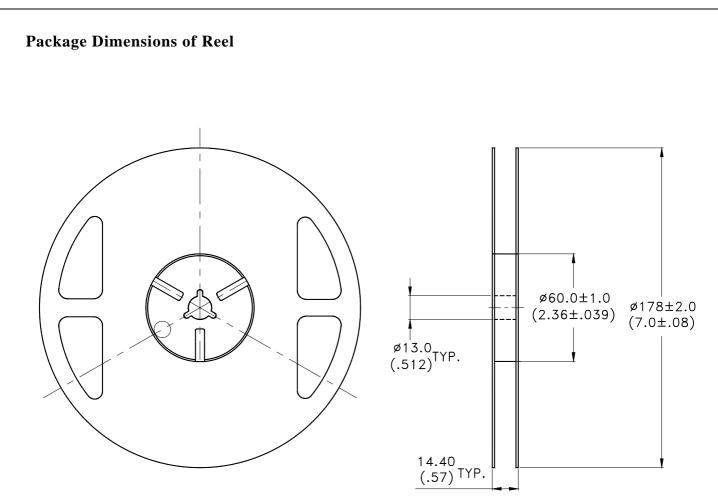
Package Dimensions of Tape

Note:





Property of Lite-On Only



Notes:

- 1. Empty component pockets sealed with top cover tape.
- 2. 7 inch reel-2000 pieces per reel.
- 3. Minimum packing quantity is 500 pieces for remainders.
- 4. The maximum number of consecutive missing lamps is two.
- 5. In accordance with EIA-481-1-B specifications.

Part No. : LTW-673DT	Page :	7	of	10	
DNG OD C121/AA					

Property of Lite-On Only

CAUTIONS

1. Application

The LEDs described here are intended to be used for ordinary electronic equipment (such as office equipment, communication equipment and household applications).Consult Liteon's Sales in advance for information on applications in which exceptional reliability is required, particularly when the failure or malfunction of the LEDs may directly jeopardize life or health (such as in aviation, transportation, traffic control equipment, medical and life support systems and safety devices).

2. Storage

The storage ambient for the LEDs should not exceed 85°C temperature or 60% relative humidity.

It is recommended that LEDs out of their original packaging are IR-reflowed within one week.

For extended storage out of their original packaging, it is recommended that the LEDs be stored in a sealed container with appropriate desiccant, or in desiccators with nitrogen ambient.

LEDs stored out of their original packaging for more than a week should be baked at about 60 deg C for at least 24 hours before solder assembly.

3. Cleaning

Use alcohol-based cleaning solvents such as isopropyl alcohol to clean the LED if necessary.

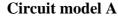
4. Soldering

Recommended soldering conditions:

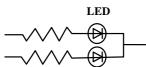
Reflow soldering	-	Wave Soldering	-	Soldering iron	
Pre-heat time Soldering Temp.	120 sec. Max. 260°C Max.	Pre-heat time		Soldering time	300°C Max. 3 sec. Max. (one time only)

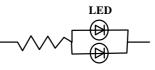
5. Drive Method

An LED is a current-operated device. In order to ensure intensity uniformity on multiple LEDs connected in parallel in an application, it is recommended that a current limiting resistor be incorporated in the drive circuit, in series with each LED as shown in Circuit A below.



Circuit model B





- (A) Recommended circuit.
- (B) The brightness of each LED might appear different due to the differences in the I-V characteristics of those LEDs.

6. ESD (Electrostatic Discharge)

Static Electricity or power surge will damage the LED. Suggestions to prevent ESD damage:

- Use of a conductive wrist band or anti-electrostatic glove when handling these LEDs.
- All devices, equipment, and machinery must be properly grounded.
- Work tables, storage racks, etc. should be properly grounded.
- Use ion blower to neutralize the static charge which might have built up on surface of the LED's plastic lens as a result of friction between LEDs during storage and handling.

Part No.: LTW-673DT

10

Property of Lite-On Only

ESD-damaged LEDs will exhibit abnormal characteristics such as high reverse leakage current, low forward voltage, or "no lightup" at low currents.

To verify for ESD damage, check for "light up" and Vf of the suspect LEDs at low currents.

The Vf of "good" LEDs should be >2.0V@0.1mA for InGaN product and >1.4V@0.1mA for AlInGaP product.

7. Reliability Test

Classification	Test Item	Test Condition	Reference Standard
Endurance Test	Operation Life	Ta= Under Room Temperature As Per Data Sheet Maximum Rating *Test Time= 1000HRS (-24HRS,+72HRS)*@20mA.	MIL-STD-750D:1026 MIL-STD-883D:1005 JIS C 7021:B-1
	High Temperature High Humidity Storage	IR-Reflow In-Board, 2 Times Ta= 65±5°C,RH= 90~95% *Test Time= 240HRS±2HRS	MIL-STD-202F:103B JIS C 7021:B-11
	High Temperature Storage	Ta= 105±5°C *Test Time= 1000HRS (-24HRS,+72HRS)	MIL-STD-883D:1008 JIS C 7021:B-10
	Low Temperature Storage	Ta= -55±5°C *Test Time=1000HRS (-24HRS,+72H RS)	JIS C 7021:B-12
	Temperature Cycling	105° C ~ 25° C ~ -55° C ~ 25° C 30mins 5mins 30mins 5mins 10 Cycles	MIL-STD-202F:107D MIL-STD-750D:1051 MIL-STD-883D:1010 JIS C 7021:A-4
	Thermal Shock	IR-Reflow In-Board, 2 Times $85 \pm 5^{\circ}$ C ~ -40° C $\pm 5^{\circ}$ C 10mins 10mins 100 Cycles	MIL-STD-202F:107D MIL-STD-750D:1051 MIL-STD-883D:1011
Environmental Test	IR-Reflow	Ramp-up rate(217°C to Peak) +3°C/ second max Temp. maintain at 175(\pm 25)°C 180 seconds max Temp. maintain above 217°C 60-150 seconds Peak temperature range 260°C+0/-5°C Time within 5°C of actual Peak Temperature (tp) 20-40 seconds Ramp-down rate +6°C/second max	MIL-STD-750D:2031.2 J-STD-020B(2002)
	Solderability	T.sol= $235 \pm 5^{\circ}$ C Immersion time 2±0.5 sec Immersion rate 25±2.5 mm/sec Coverage $\geq 95\%$ of the dipped surface	MIL-STD-202F:208D MIL-STD-750D:2026 MIL-STD-883D:2003 IEC 68 Part 2-20 JIS C 7021:A-2

8. Others

The appearance and specifications of the product may be modified for improvement without prior notice.

9. Quality Guarantee

LiteOn guarantee DPPM level of function failure is smaller and equal to 50 DPPM. (Based on 100k usage)

Property of Lite-On Only

10. Suggested Checking List

Training and Certification

- 1. Everyone working in a static-safe area is ESD-certified?
- 2. Training records kept and re-certification dates monitored?

Static-Safe Workstation & Work Areas

- 1. Static-safe workstation or work-areas have ESD signs?
- 2. All surfaces and objects at all static-safe workstation and within 1 ft measure less than 100V?
- 3. All ionizer activated, positioned towards the units?
- 4. Each work surface mats grounding is good?

Personnel Grounding

1. Every person (including visitors) handling ESD sensitive (ESDS) items wear wrist strap, heel strap or conductive shoes with conductive flooring?

- 2. If conductive footwear used, conductive flooring also present where operator stand or walk?
- 3. Garments, hairs or anything closer than 1 ft to ESD items measure less than 100V*?
- 4. Every wrist strap or heel strap/conductive shoes checked daily and result recorded for all DLs?
- 5. All wrist strap or heel strap checkers calibration up to date? Note: *50V for Blue LED.

Device Handling

- 1. Every ESDS items identified by EIA-471 labels on item or packaging?
- 2. All ESDS items completely inside properly closed static-shielding containers when not at static-safe workstation?
- 3. No static charge generators (e.g. plastics) inside shielding containers with ESDS items?
- 4. All flexible conductive and dissipative package materials inspected before reuse or recycle?

Others

- 1. Audit result reported to entity ESD control coordinator?
- 2. Corrective action from previous audits completed?
- 3. Are audit records complete and on file?

Part No. : LTW-673DT	Page :	10	of	10	
----------------------	--------	----	----	----	--